

# 2023 Q3 Conference Call

### Agenda:

- About RichWave Technology
- Business Performance by Segment
- Financial Report
- ESG Highlight

Oct. 2023

### **About RichWave Technology**

**Business Direction & Strategy** 

Growing Position in WiFi- WiFi7 and Beyond

Diversified Offering in IoT, Mobile, Automotive Applications

Mastering Multiple Diversified Technology

Best Partner and Excellent Customer Service

**Creating Long Term Value with Technology and Market Strategy** 



**Founded** 

Jan. 2004



**Listed in TSE** 

Nov. 2015



**Product** 

270+



**WW Granted Patent** 

606



**IC** shipment

0.6BN pcs



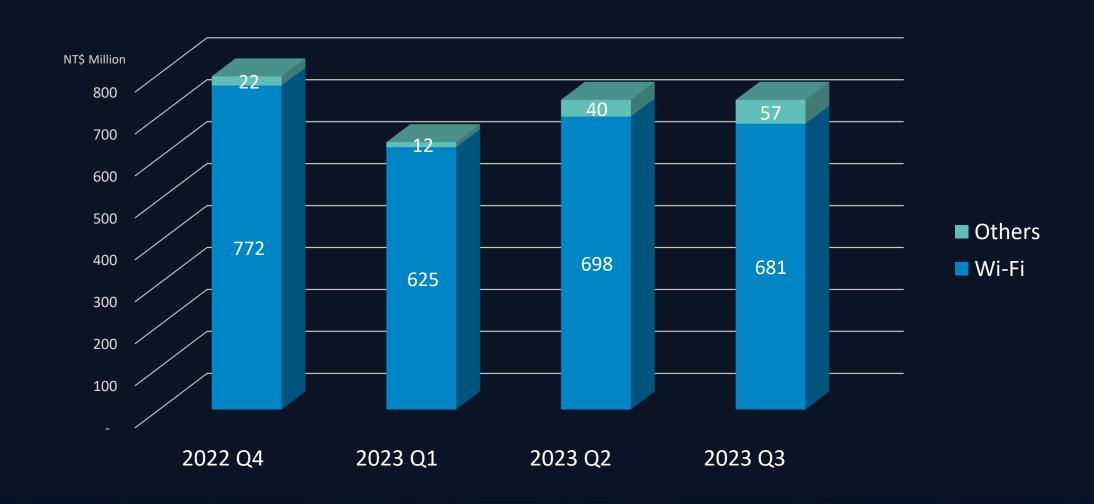
89





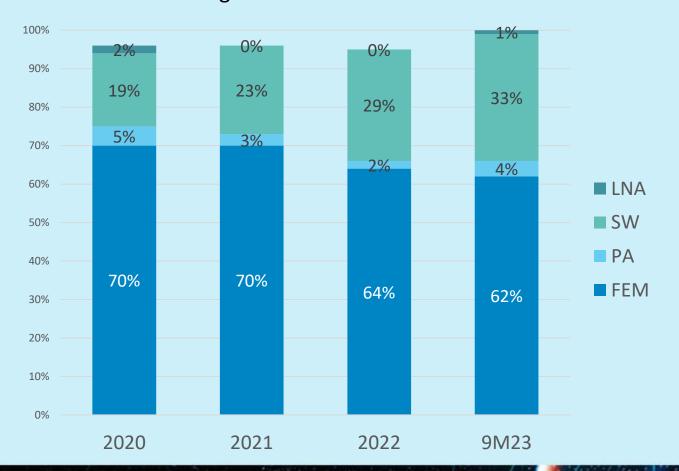


# Revenue-by Segment



## Position in High Performance FEM and 3rd Parties' Platform

#### Position in High Performance FEM market



#### Qualified by main chip platforms









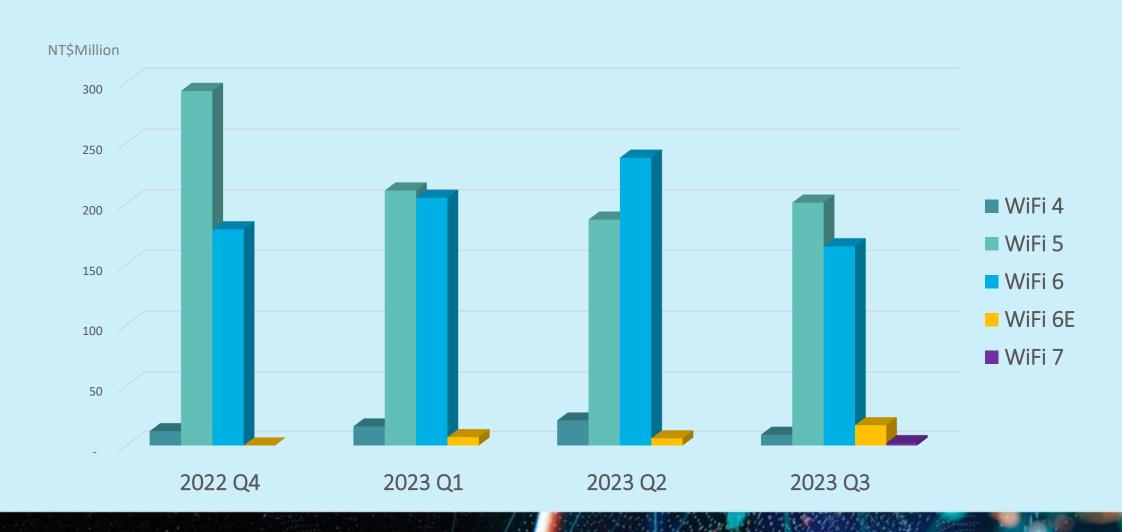








## Wi-Fi Revenue by Protocol



# Wi-Fi Revenue by Region





- **Growing global business and customer base.**
- Technology position in broadband trend and WiFi7.
- Expanding filter product line: Design in EU operators + branding networking providers.

Wi-Fi By the numbers 2023 economic value \$3.5 **Annual device Cumulative device** shipments Wi-Fi 6E access 94.6 Devices in use points **Global public** Wi-Fi 6 device access points 473 Wi-Fi 6E device Source: Wi-Fi Alliance shipments

















- **Expanding smartphone product line.**
- **Smartphone Wi-Fi6 FEM shipping continues.**
- **Smartphone WiFi6E FEM design in new customer.**

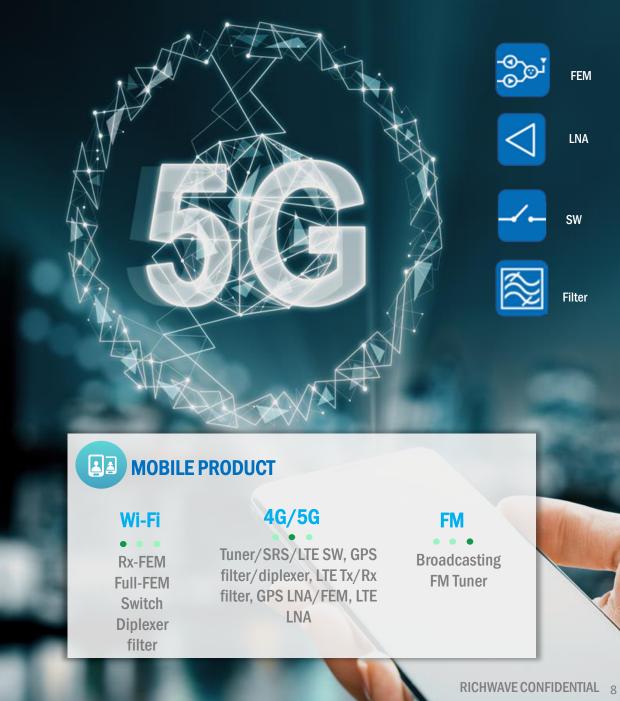
### **MOBILE PRODUCT REVENUE** NT\$Million 120 90 60 30 2022 Q4 2023 Q1 2023 Q2 2023 Q3





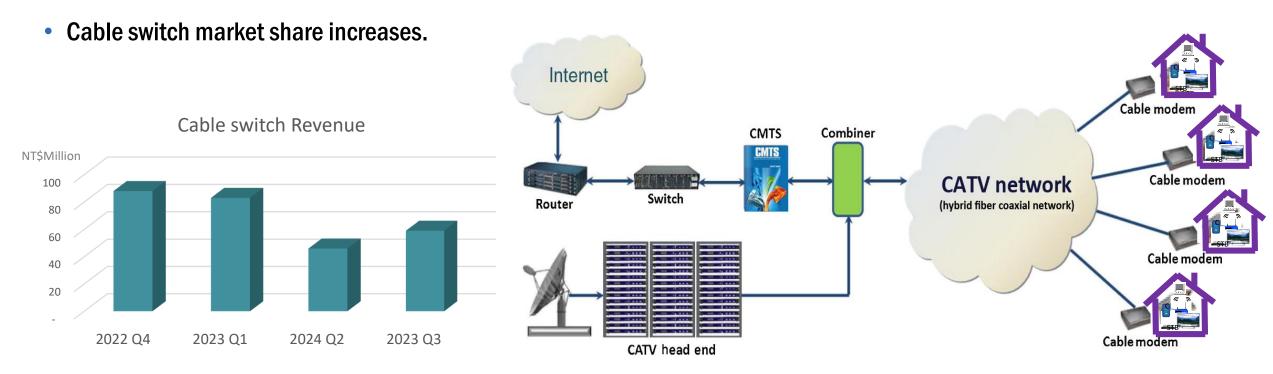






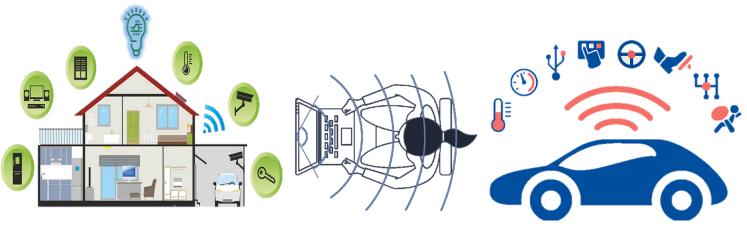
### **Cable Switch**

Continue to win cable/DOCSIS switches in cable modems with US/EU operators.





- Shipment for 5.8GHz radar sensor used in smart lighting, e-lock and car security continues.
- 10GHz radar sensor solution expands to smarter appliances application, including air conditioner & TV
- In-design with millimeter wave radar.





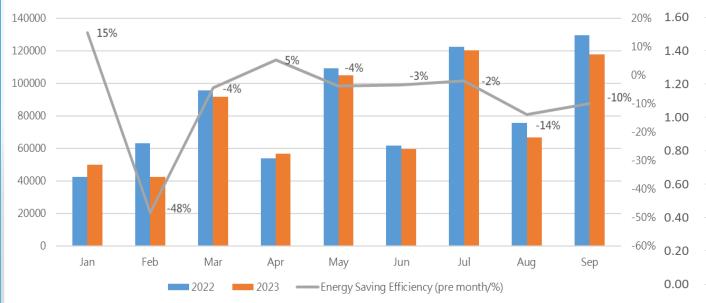
# 2022Q4-2023Q3 P&L

NT\$ Thousand	2022 Q4		2023 Q1		2023 Q2		2023 Q3		QoQ
	Amount	%	Amount	%	Amount	%	Amount	%	%
Net Revenue	794,169	100%	636,974	100%	737,954	100%	738,381	100%	0.1%
Operating Cost	555,731	70%	480,130	75%	559,909	76%	547,267	74%	-2.3%
Gross Profit	238,438	30%	156,844	25%	178,045	24%	191,114	26%	7.3%
Operating Expense	277,159	35%	268,004	42%	272,367	37%	276,396	37%	1.5%
Operating Profit	-38,721	-5%	- 111,160	-17%	- 94,322	-13%	-85,282	-12%	9.6%
Non-Op. Profits(Loss)	-58,961	-7%	279	0.04%	24,186	3.3%	30,275	4%	25.2%
Profit before Tax	-97,682	-12%	- 110,881	-17%	- 70,136	-10%	-55,007	-7%	21.6%
Income Tax (Expense)Benefit	-14,363	-2%	21,948	3.4%	15,678	2.1%	10,001	1%	-36.2%
Net Income after Tax	-83,319	-10%	- 88,933	-14%	- 54,458	-7.4%	-45,006	-6%	17.4%
EPS	-\$0.94		-0.99		-0.60		-0.50		

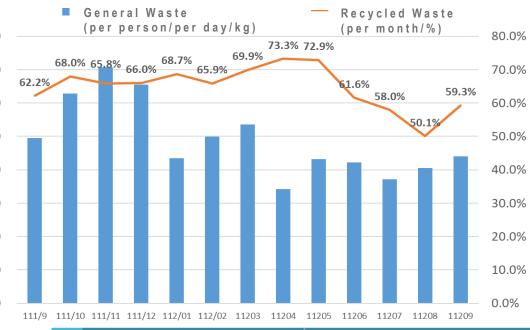
### ESG Highlight-Energy Saving Carbon Reduction

- 2023 Energy Saving Plan: Control of the Air-Conditioner Panel, Review and Adjustment of the calculation basis of Taipower Contractual Capacity, Energy Saving Diagnosis Service, Installation of Airconditioner Switch, Office Energy Saving Campaign
- As of Sep. 2023, Reduced 5.7% Electric consumption, equals to 21.4283 tCO2e GHG emission
- The general waste weight reduced 451.2kg in one quarter in 2023, equals to 0.2 CO₂e GHG emission

### Energy Saving Efficiency Jan. 2022~Sep. - RichWave



#### Waste Reduction



### **Disclaimer**

This document may contain forward-looking statements, including but not limited to all statements that address activities, events or developments that the Company expects or anticipates to take place in the future based on the projections of the Company toward the future, and various factors and uncertainness beyond the Company's control. Therefore, the actual results may differ materially from those contained in the forward-looking statements.

Some factors may cause actual results materially different from the information provided herein. These factors are: the impact of competition on product and pricing, timely acceptance of products design by our customers, timely introduction of new technologies, ability to ramp new products into volume, industry's shifts in supply and demand for semiconductor products, market oversupply or shortage, availability of supply chain capacity, financial stability in end markets, potential difficulties in talents retention, unexpected costs and expenses, loss of significant customers, involvement in legal or administrative proceedings, new regulations that may impact our business operation, fluctuations in foreign exchange rates, global economic conditions or non-economic conditions and any other risks factors.





# Thank you

Follow us on: in





For more information, visit us at:

www.richwave.com.tw