

# RichWave Technology Corp.

**Investor Presentation** 

Nov. 2019

# COMPANY OVERVIEW



#### Vision



# World RF IC Leader by Technology and Innovation



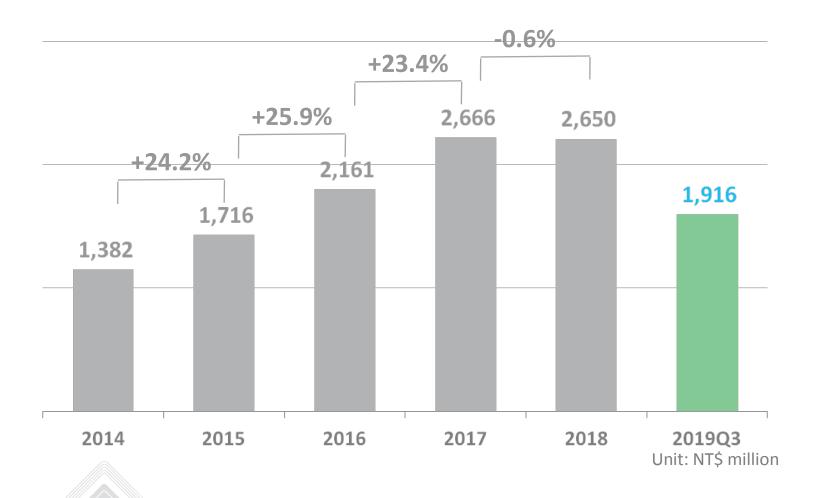
#### RichWave

## 2019 Q3 P&L

|                          | 2019 Q3 |        | 2019 Q2 |        | QoQ     | 2018 Q3 |        | YoY     |
|--------------------------|---------|--------|---------|--------|---------|---------|--------|---------|
| Amount:NT\$ MN           | Amount  | %      | Amount  | %      | %       | Amount  | %      | %       |
| Net Sales                | 824     | 100.0% | 666     | 100.0% | 23.7%   | 669     | 100.0% | 23.2%   |
| Gross Margin             | 309     | 37.5%  | 257     | 38.6%  | 20.2%   | 221     | 33.0%  | 39.8%   |
| Operating Expense        | 189     | 22.9%  | 178     | 26.7%  | 6.2%    | 164     | 24.5%  | 15.2%   |
| Operating Profit         | 120     | 14.6%  | 79      | 11.9%  | 51.9%   | 57      | 8.5%   | 110.5%  |
| Non-Op.<br>Profits(Loss) | 0       | 0.0%   | 2       | 0.3%   | -100.0% | 5       | 0.7%   | -100.0% |
| Net Income before<br>Tax | 120     | 14.6%  | 81      | 12.2%  | 48.1%   | 62      | 9.3%   | 93.5%   |
| Net Income after<br>Tax  | 96      | 11.7%  | 61      | 9.2%   | 57.4%   | 54      | 8.1%   | 77.8%   |
| EPS                      | 1.57    |        | 1.00    |        |         | 0.89    |        |         |

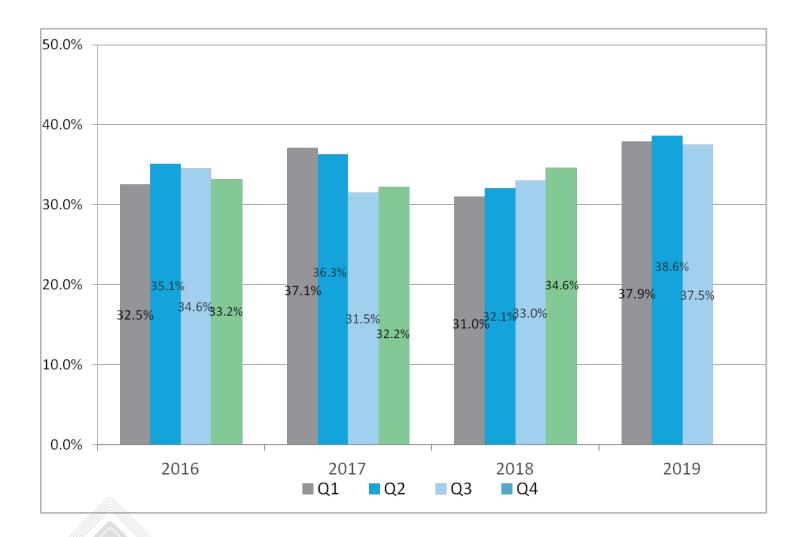


#### Net Sales 2014-2019





## Gross Margin Trend 2016-2019





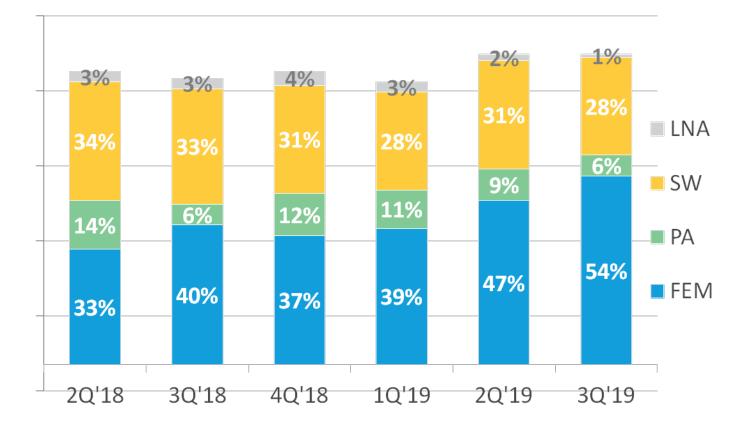
#### **Revenue by Products**



Richwave confidential



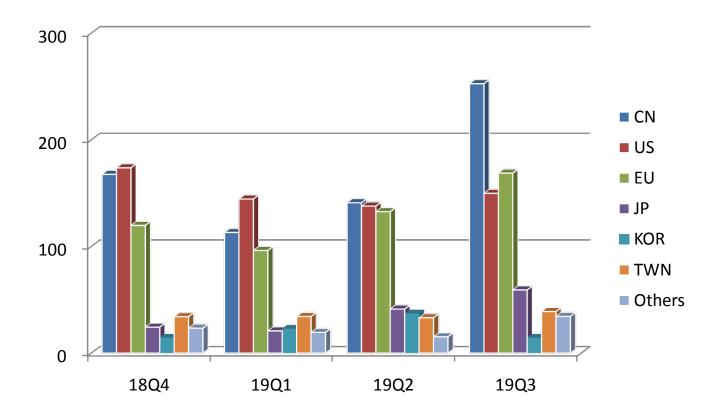
#### WiFi FEM Continues to Gain Weighting





#### WiFi Revenue by Areas

Unit: NT\$ million

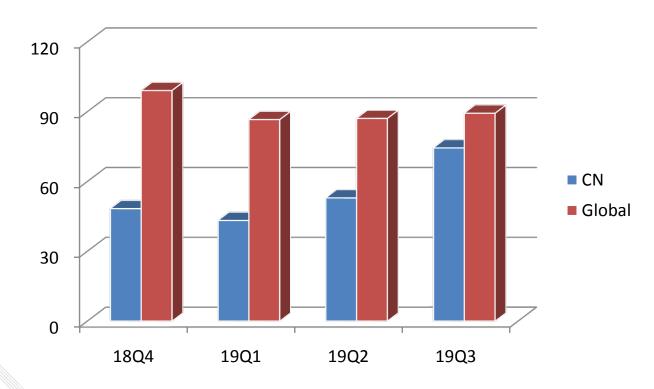


Richwave confidential



#### **Growth in Global Brand WiFi AP Market**

 11ac FEMs continue expanding to global brands AP market including retailers and telecom operators.

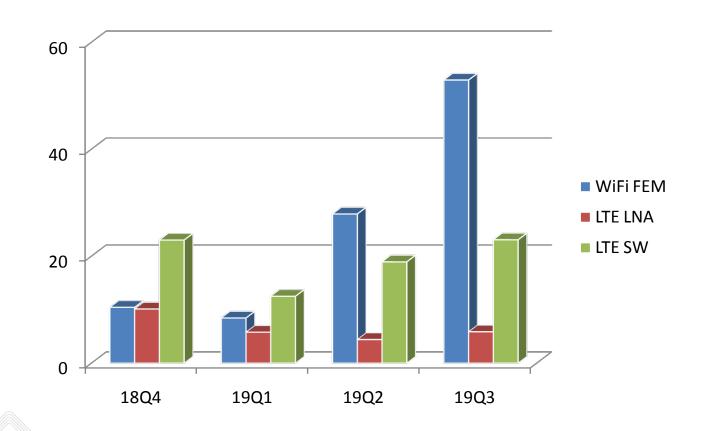


Unit: NT\$ million



# **Growth in WiFi FEM in Mobile**

Unit: NT\$ million

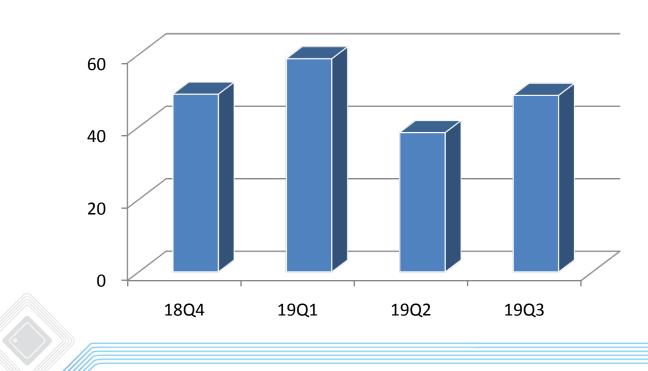


Richwave confidential



#### **FM Continues on Main Mobile Brands**

- FM continues on flagship phones on Korea main brand.
- FM also applies to middle end phones for Korea main brand.



Unit: NT\$ million



## **Business Highlights – WiFi**

- Design win and shipping of 11ax FEM for China Telecom AP router.
- Design win of 11ax FEM for US retailer AP router.
- Design win of 11ax FEM for Technicolor VDSL gateway.
- Design win of 11ax FEM for Turkey telecom DSL gateway.
- Design win of 11ac FEM for Sagemcom gateway and STB.

Google

- Design win of 11ac FEM for France telecom Freebox WiFi repeater and home gateway.
- Design win and shipping of 11ac FEM and PA for India telecom Reliance home gateway and mesh router
- Design win of 11ac FEM for Spain telecom Telefonica WiFi repeater and GPon gateway.

freebox

Telefínica

Design win of switches for Google IP camera.



Türk

Telekom









# **Business Highlights – WiFi**

- Design win of 11ax FEM for H3C AP router.
- Design win of 11ax FEM for China Mobile GPon gateway.
- Design win of 11ac FEM for ZTE AP routers and gateways.
- Design win of 11ac FEM for Nokia Bell AP routers and gateways.
- Design win of 11ac FEM for Ruijie AP routers.
- Design win of 11ac FEM for Thailand telecom VDSL router.
- Design win and shipping of 11ac FEM and PA for TP Link AP routers.
- Design win and shipping of 11ac FEM and PA for Huawei AP routers.
- Design win and shipping of 11ac FEM for Quectel WiFi modules.









# **Business Highlights – Cable Switches**

- Design win of cable switches for Commscope 11ac cable gateway.
- Design win of cable switches for Technicolor 11ax cable gateway.
- Design win of cable switches for Sagemcom 11ax cable gateway.





